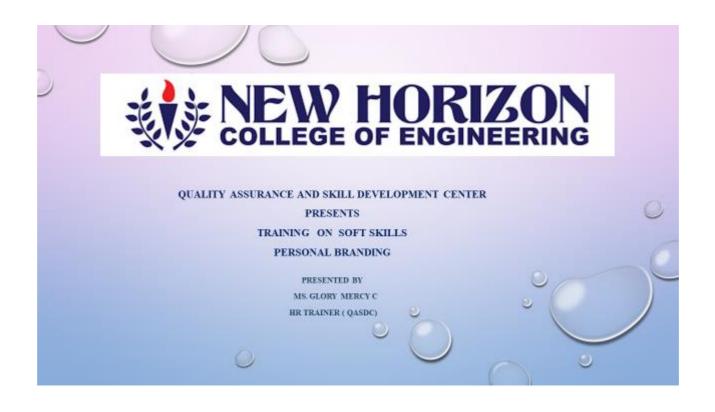



Quality Assurance and Skill Development Center

Training Report for Faculty Induction Program

on

Personal Branding






Executive Summary

- This report was prepared to provide management with the results of the recently completed two-hour Faculty Induction Orientation training program conducted on February 02nd, 2023 by the HR Trainer Dr. Glory Mercy C on Personal Branding. The implemented training plan harvested positive feedback from the participating newly joined Faculty members.
- The Staff members' personal confidence and skills were improved which resulted in managing day to day effectively.
- Help the staff members to identify their strength to enhance to create a brand for self.

Objectives

At the end of the session, the participants would be able to:

- Analyse their current effectiveness in terms of Listening skills and inter personal skills.
- ✤ Identify appropriate situations and techniques for Personal Branding.
- ✤ Help employees to identify their strength and inter personal skills.
- Recognize the factors that contribute to building personal profile and impact.
- Develop and improve skill to enhance good listening skills with personal branding at work.




Methodology

The Training was conducted in purely based on Activity trainings.

- ✓ Develop more self-control; self-confidence, self-motivation
- ✓ Create and sustain a positive mental attitude
- ✓ Thought control: control your mind
- ✓ Conversation control: Control your language and communication skills
- ✓ Use the Ultimate Success Formula for Personal Branding

At the end of the session, the participants would be able to:

- Be more aware of their own level of skills, motives, and drivers withgood listening skills
- Learn to be unique and confident to manage tasks effectively
- Be acquainted to handle themselves and have collaborative interpersonal skills




Glimpses of the Training




































Icebreaker One: Listening Skills

Purpose

To help participants to be aware of listening skill.

Preparation

None -on the spot

Activity

Please ask all the participants to stand up. They have to follow the instructions of the trainer.

Ask the participants to lift the right hand up and then the left hand up, hold the fistand rotate both the hands faster and faster and place it on your chin whereas the trainer as the participants are observing she will place both the hands on the cheeks and then say statue n freeze.


Participants usually observe the trainer and just follow blindly, however, the participants who have the skills are keenly listening and observing they will place thehands on the chin.

Key Learning:

Participants who have the listening skills will think through and follow correctly whereas, the other participants will follow blindly.

Always observe keenly and listen carefully to follow the instruction.

This Activity will take about 5 – 15 minutes, depending on the number of participants.



Icebreaker Two: Rubber band Activity

Purpose

To help participants get to know each other maintain good healthy relationship and inter personal skills

Materials Required

Pack of Rubber bands

Preparation

None

Activity

Divide the meeting participants into groups of three or four (depending on the number of participants) then ask them to form a circle. Ask all the participant to show thumbs up and the elbow stuck to the body.


Distribute one rubber band to each participant, place one rubber band on one end on the thumb of two participants. Now ask the participants to take 2 step back, as the rubber band expands the participants will feel the stretch and the pain. Now ask the participants to step out and step in. As they feel the pain, we ask them step in forward as they will feel comfortable.

Key Learning:

The rubber band is often used as an analogy to describe resilient people. The comparison is that the rubber band can get stretched and put under pressure but when it stops being stretched it bounces back to its original size and shape. Elasticity becomes a synonym for resilience.

This is compared to in terms of Relationships and inter personal skills Professionally and Personally. Farther we go we disconnect ourselves, we lose our connections and we don't work together, as we are closely knitted we work together. We care for each other. We collaborate on work, Win Win situation, as to maintain good healthy relationship and inter personal skills

This icebreaker takes about 5 – 15 minutes, depending on the number of groups.



Icebreaker Three: Paper Tear Activity

Purpose

To help participants to develop Listening skills

Materials Required

Plain A4 sheet of paper for each participant

Preparation

None

Activity

Distribute one paper to each participant to the whole group. Ask them to listen carefully and follow the instructions. The trainer instructs everyone to lift the paper and fold it into half and tear out the right edge core of the sheet.


Later fold again and tear the left edge corner, then fold the paper again and tear the right edge corner of the sheet. The open the page, the participants sheet of paper has to resemble to the paper sheet of the trainer.

You will have a hole in the middle of the sheet of paper.

Key Learning:

To help participants develop keen listening skills

This icebreaker takes about 10 – 15 minutes.



Icebreaker Four: Balloon Activity

Purpose

This is an excellent quick, fun simple activity that shows the value of team work, it will get everybody energized and moving around the room and excited about the training, it can be a great opener for your team building class.

Materials Required

Balloons (Balloon for each team member), toothpicks (For every team member), Stopwatch

Preparation

Give each person one balloon and one pin then ask participants to blow their balloons. Once all balloons are inflated and everyone is ready say the following " You have 1 minute after I say go, after the minute is over the person who still has his/her balloon held up intact above his/her head is the winner of this game. Now Go!"

Activity

Rules for the trainer

For this activity to work, the trainer must not tell the group to actually use the toothpicks and pinch each other's balloons. As soon as you say go (Try to prompt them to move without actually telling everyone to start pinching each other's balloons using the toothpicks, they will normally start doing this on their own)

Key Learning:


What will happen is that the group will go wild as soon as you say go, each team member will start pinching the balloons of others while trying to protect his/her balloon. The group will go crazy chasing each other around the room.

Discuss what prompted everyone and motivated them to be the winner? couldn't we all be winners in this game somehow, why did we decide on our own to use the toothpicks and pinch the balloons of the other team? Tell the group that we could all have easily become winners in this activity if we all decided to raise our balloons in the air after I Said Go! I did give you all pins but I did not say anything about pinching your partner's balloon.

What's the point from this activity?

This great activity makes a clear point that It's human nature that each one of us in the team wants to stand out and be the only winner which was very clear in what happened in this activity. The real team spirit is that everyone works together so we can be all winners and achieve our common team goals.

This icebreaker takes about 10 – 15 minutes.



Attendance:

NEW HORIZON COLLEGE OF ENGINEERING

Quality Assurance and Skill Development Center

Induction Training Program

Attendance Sheet


Personal Branding

Date:

Time:

Sl.No	Department	Name of the Staff	Mobile Number	Mail id	Signature
1.	CSE	Dr. Tejas K R	8105602601	teps rayangoudaregmail. on	Ede
2.	ADMILLION	MOUSHUNI BURNAM	8013705560	moushimi burman 29 Equail, 10 m	NB
3.	Admission	Roopa S.	9844015957	VS veach voopa 2004 Quail. Com	Ruppin
4.	Stores	R. Jayak mon.	9845031947	jai-sonce @ yahoo.co.in	Ide
5.	Library	Swarnike Luy	8822833176	Swarnika. dy 1988 @ g mail. com	<u>Au</u>
6.	Library	Ninty M.S.	9888670608	nintums@ gmail. com	paile
7.	. J			J	
8.					
9.	1				
10.					


Dean - QASDC



Feedback


	NEW HORIZON COLL	EGE OF ENG	INFERIN	C
	Quality Assurance and S			
		aining Program	ment cent	CI .
	Personal	Branding		
		ck Form		
	Date: 02/02/2023		Time:	0:00 AM
C	1 2	3	4	5
	2. Examples and Explanations			
	1 2	3	4	15
	3. Pace of Training			
	1 2	3	4	15
	4. Trainer's Preparation for the s	ession		
0	1 2	3	4	25
	5. Interaction & Doubts Clarifica	tion		
	1 2	3	4	15
	Comments /Suggestions			
	Of was very nice indeut	tion Trainig	program	

1-Below Average, 2-Average, 3-Good, 4-Best, 5-Excellent



Feedback

	NEW HORIZON COLI	LEGE OF EN	GINEERING	-				
Quality Assurance and Skill Development Center								
Induction Training Program								
Personal Branding								
Feedback Form								
	Date: 02 02 2023	Time: 10. am						
	1. Coverage of Concepts			1				
C	1 2	3	4	15				
	2. Examples and Explanations							
	1 2	3	4-	5				
3. Pace of Training								
	1 2	3	4	5				
4. Trainer's Preparation for the session								
0	1 2	3	4	5				
5. Interaction & Doubts Clarification								
	1 2	3	4	5				
	Comments /Suggestions							
	It was very helpful and dovelop my skills-	helped me	te					
	1-Below Average, 2-Average, 3-Good	l, 4-Best, 5-Excel	lent					



Conclusion

The two hours training program helped the staff members to enhance their confidence level along with Listening skills to brand themselves. This also helps themto visualize themselves for next two years.

Recommendations

The management should schedule more training for all the newly joined employee orientation programs for teaching and non-teaching Faculty members to enhance their performance to stand out with lots of compliments with great rewards.