

Soft Skills Training Enhancing Personal Effectiveness

Training Report Batch 2 (CE ES AIMN)




Internal Quality Assurance Cell - IQAC https://newhorizonindia.edu/nhengineering/iqac/

Soft Skills Training

Enhancing Personal Effectiveness





Executive Summary

- This report was prepared to provide management with the results of the recently completed two-hour training program on September 24, 2022 by the HR-Trainer Dr. Glory Mercy C. The implemented training plan harvested positive feedback from the participating Faculty employees.
- The Faculty members personal and communication skills were improved which resulted in managing day to day effectively.
- Help Faculty employees identify their strength and inter personal skills.


Objectives

At the end of the session, the participants would be able to:

- Analyse their current effectiveness in terms of Listening skills and inter personal skills.
- ✤ Identify appropriate situations and techniques for assertive communication.
- Help Faculty employees identify their strength and inter personal skills.
- Recognize the factors that contribute to building personal profile and impact.
- Develop and improve skill to enhance good listening skills with personal effectiveness at work

Being Assertive

- ✓ Understand behaviour types
- ✓ Self-assessment profile on behaviour styles
- ✓ Strategies for interacting with others who are different from you



Methodology

The Training was conducted in purely based on Activity trainings.


- ✓ Develop more self-control; self-confidence, self-motivation
- ✓ Create and sustain a positive mental attitude
- ✓ Thought control: control your mind
- ✓ Conversation control: Control your language and communication skills
- ✓ Use the Ultimate Success Formula

At the end of the session, the participants would be able to:


- Be more aware of their own level of skills, motives, and drivers with good listening skills
- Learn to prioritize and manage tasks effectively
- Be acquainted with better handle themselves and have collaborative interpersonal skills
- Understand the role of assertive conversations for minimizing conflicts

Glimpses of the Training

























Icebreaker One: Listening Skills

Purpose

To help participants to be aware of listening skill.

Preparation

None ... on the spot

Activity

Please ask all the participants to stand up. They have to follow the instructions of the trainer.

Ask the participants to lift the right hand up and then the left hand up, hold the fist and rotate both the hands faster and faster and place it on your chin whereas the trainer as the participants are observing she will place both the hands on the cheeks and then say statue n freeze.


Participants usually observe the trainer and just follow blindly, however, the participants who have the skills are keenly listening and observing they will place the hands on the chin.

Key Learning:

Participants who have the listening skills will think through and follow correctly whereas, the other participants will follow blindly.

Always observe keenly and listen carefully to follow the instruction.

This Activity will take about 5 – 15 minutes, depending on the number of participants.



Icebreaker Two: Rubber band Activity

Purpose

To help participants get to know each other maintain good healthy relationship and inter personal skills

Materials Required

• Pack of Rubber bands

Preparation

None

Activity

Divide the meeting participants into groups of three or four (depending on the number of participants) then ask them to form a circle. Ask all the participant to show thumbs up and the elbow stuck to the body.


Distribute one rubber band to each participant, place one rubber band on one end on the thumb of two participants. Now ask the participants to take 2 step back, as the rubber band expands the participants will feel the stretch and the pain. Now ask the participants to step out and step in. As they feel the pain, we ask them step in forward as they will feel comfortable.

Key Learning:

The rubber band is often used as an analogy to describe resilient people. The comparison is that the rubber band can get stretched and put under pressure but when it stops being stretched it bounces back to its original size and shape. Elasticity becomes a synonym for resilience.

This is compared to in terms of Relationships and inter personal skills Professionally and Personally. Farther we go we disconnect ourselves, we lose our connections and we don't work together, as we are closely knitted we work together. We care for each other. We collaborate on work, Win Win situation, as to maintain good healthy relationship and inter personal skills

This icebreaker takes about 5 – 15 minutes, depending on the number of groups.



Icebreaker Three: Paper Tear Activity

Purpose

To help participants to develop Listening skills

Materials Required

• Plain sheet of paper for each participant

Preparation

None

Activity


Distribute one paper to each participant to the whole group. Ask them to listen carefully and follow the instructions. The trainer instructs everyone to lift the paper and fold it into half and tear out the right edge core of the sheet.

Later fold again and tear the left edge corner, then fold the paper again and tear the right edge corner of the sheet. The open the page, the participants sheet of paper has to resemble to the paper sheet of the trainer.

You will have a hole in the middle of the sheet of paper.

Key Learning:

To help participants develop keen listening skills This icebreaker takes about 10 – 15 minutes.



Icebreaker Four: Balloon Activity

Purpose

This is an excellent quick, fun simple activity that shows the value of team work, it will get everybody energized and moving around the room and excited about the training, it can be a great opener for your team building class.

Materials Required

Balloons (Balloon for each team member), toothpicks (For every team member), Stopwatch

Preparation

Give each person one balloon and one pin then ask participants to blow their balloons. Once all balloons are inflated and everyone is ready say the following " You have 1 minute after I say go, after the minute is over the person who still has his/her balloon held up intact above his/her head is the winner of this game. Now Go!"

Activity

Rules for the trainer

For this activity to work, the trainer must not tell the group to actually use the toothpicks and pinch each other's balloons. As soon as you say go (Try to prompt them to move without actually telling everyone to start pinching each other's balloons using the toothpicks, they will normally start doing this on their own)

Key Learning:

What will happen is that the group will go wild as soon as you say go, each team member will start pinching the balloons of others while trying to protect his/her balloon. The group will go crazy chasing each other around the room.

Discuss what prompted everyone and motivated them to be the winner? couldn't we all be winners in this game somehow, why did we decide on our own to use the toothpicks and pinch the balloons of the other team? Tell the group that we could all have easily become winners in this activity if we all decided to raise our balloons in the air after I Said Go! I did give you all pins but I did not say anything about pinching your partner's balloon.



What's the point from this activity?

This great activity makes a clear point that It's human nature that each one of us in the team wants to stand out and be the only winner which was very clear in what happened in this activity. The real team spirit is that everyone works together so we can be all winners and achieve our common team goals.

This icebreaker takes about 10 – 15 minutes.

Conclusion

The two hours training program helped the Faculty employees to enhance their Listening skills and learn inter personal skills. This also helps them in their inter personal skills dealing with other faculty members.

Recommendations

The management should schedule same training for all the faculty teaching and nonteaching Faculty members.



				65
NEW HO	RIZON COLLEG	GE OF ENG	INEERING	
	ssurance and Sk			
~~~~,~~	Soft Skill 7		inchir center	1251
	Enhancing Person	0		
	Feedback			
Date: 94	.09.22.		Time:	10-12 pm
1. Coverage o	f Concepts			
1	2	3	4	15
2. Examples a	nd Explanations			
1	2	3	4	5
3. Pace of Trai	ning			
1	2	3	4	15
4. Trainer's Pro	eparation for the se	ssion		
		_		
1	2	3	4	15
5. Interaction 8	2 Doubts Clarificat	tion		4
1	2	3	4	4.5
Comments /Sugges	stions			-
overall	Good Sy	resigna	, Morie	She
overall like this	no orpani	te on	Welter	ids.
1 D. Least Automatic O	Average 2 Cood	A Rost E Eur	allant	
1-Below Average, 2	-Average, 3-G000	H-Dest, 5-Exc	enem	
		v		1
				and share the second



NEW HORIZON COLLEGE OF ENGIN	EERING	
Quality Assurance and Skill Developme	nt Center	
Soft Skill Training		
Enhancing Personal Effectiveness		
Feedback Form	Time:	10-12pm
Date: $24   9   22$ 1. Coverage of Concepts		l'an i
	4	(VS)
2. Examples and Explanations		
1 2 3	4	5
3. Pace of Training		
1 2 3	4	5
4. Trainer's Preparation for the session		
1 2 3	4	5
5. Interaction & Doubts Clarification		
1 2 3	4	5
Comments/Suggestions		
Very intersactive, it was an exp	persientia	l'Cerni
Below Average, 2-Average, 3-Good, 4-Best, 5-Excel	lent	